SENSORS



# Index chapter 7

Section / Description	page
INCLINOMETERS	4
LENGTH AND ANGLE SENSORS	6
SLIP-IN SPOOL POSITION TRANSDUCER	8
PROXIMITY SENSOR	10
MATERIAL SENSOR	11
ACCESSORIES	12

**WARNING:** the specifications/application data shown in our catalogs and data sheets are intended only as a general guide for the product described (herein).

Any specific application should not be undertaken without independent study, evaluation, and testing for suitability.

••

TECNORD

a Delta Power Company

CHAPTER 7 - SENSORS - page 2	



Description	Technical information page
Single axis inclinometer	4
Dual axis inclinometer (tilt device)	5
Length and angle sensor	6
Slip-in spool position transducer	8
Proximity sensor	10
Material sensor	11
Accessories	12

**WARNING:** the specifications/application data shown in our catalogs and data sheets are intended only as a general guide for the product described (herein).

Any specific application should not be undertaken without independent study, evaluation, and testing for suitability.



**TECNORD SENSORS** 

#### EC-SNR-ANG-S9090-H Single Axis Inclinometer

## **DESCRIPTION**

Absolute single axis inclinometer sensor based on earth's gravity.

#### **OPERATION**

Signal output is linearly proportional to the tilt angle to the ground. With a measurement range of ±90° this device provides a 0.5 to 4.5 VDC output signal over its range with a nominal 2.5 VDC at 0 degree. It is normally used to control the inclination of a mechanical structure respect to the earth line.

#### **FEATURES**

- · Supply line is protected against reversed polarity and load dump.
- Outputs are protected against short circuits to GND and supply.
- Vibration and shock resistant.
- Anti-debouncing software filter.
- CE certification.
- Electro Magnetic Compatibility (EMC): EN 61000-6-2 (Immunity) EN 61000-6-3 (Emissions)

### **SPECIFICATIONS**

<ul> <li>Operating voltage:</li> </ul>	8.5 ÷ 30 VDC
<ul> <li>Max current consumption:</li> </ul>	20 mA
Output signal:	0.5 ÷ 2.5 ÷ 4.5 VDC
<ul> <li>Max current output:</li> </ul>	10 mA
<ul> <li>Max working angle:</li> </ul>	±90°
Resolution:	0.25°
<ul> <li>Operating temperature:</li> </ul>	-40°C / +125°C
Degree of protection:	IP 68
Connector type:	Deutsch DT04-4P or M12
Fixing screws included:	4 - M4x20

## **APPLICATIONS**

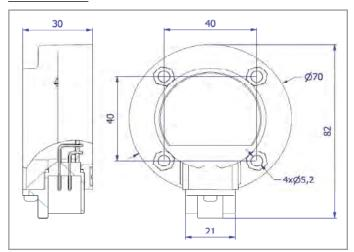
- · 12 VDC and 24 VDC systems.
- Inclination sensor for articulated cranes and aerial platforms.

**ORDERING CODE:** 20.0401.016 (with Deutsch connector)

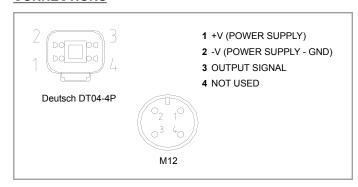
20.0401.018 (with M12 connector)



#### **DIMENSIONS**



## **CONNECTIONS**



WARNING: the specifications/application data shown in our catalogs and data sheets are intended only as a general guide for the product described (herein). Any specific application should not be undertaken without independent study, evaluation, and testing for suitability.





## EC-SNR-ANG-D3030-H Dual Axis Inclinometer (tilt device)

## **DESCRIPTION**

Absolute dual axis inclinometer sensor based on earth's gravity.

#### **OPERATION**

Signal outputs are linearly proportional to the tilt angle to the ground. With a measurement range of ±30° this device provides a 0.5 to 4.5 VDC output signal over its range with a nominal 2.5 VDC at 0 degree. It is normally used to control the planarity of chassis or mechanical structure respect to the earth line.

#### **FEATURES**

- · Supply line is protected against reversed polarity and load dump.
- · Outputs are protected against short circuits to GND and supply.
- · Microprocessor based.
- Vibration and shock resistant.
- · Anti-debouncing software filter.
- · CE certification.
- Electro Magnetic Compatibility (EMC): EN 61000-6-2 (Immunity) EN 61000-6-3 (Emissions)

### **SPECIFICATIONS**

•	Operating voltage:	8.5 ÷ 30 VDC
•	Max current consumption:	20 mA
•	Output signal:	0.5 ÷ 2.5 ÷ 4.5 VDC
•	Max current output:	10 mA
•	Max working angle for each axis:	±30°
•	Resolution:	0.10°
•	Operating temperature:	-40°C / +125°C
•	Degree of protection:	IP 68
•	Connector type:	Deutsch DT04-4P or M12
•	Fixing screws included:	4 - M4x20

### **APPLICATIONS**

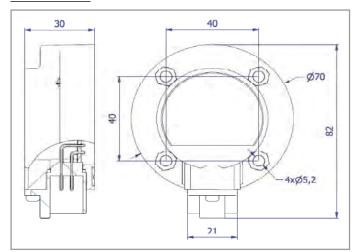
- · 12 VDC and 24 VDC systems.
- Automatic self levelling system for trucks, agricoltural machines and lift equipment.
- Vehicle tilt monitoring.

ORDERING CODE: 20.0401.012/A (with Deutsch connector)

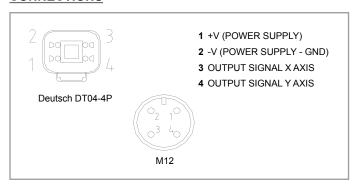
20.0401.019/A (with M12 connector)



#### **DIMENSIONS**



## **CONNECTIONS**



WARNING: the specifications/application data shown in our catalogs and data sheets are intended only as a general guide for the product described (herein). Any specific application should not be undertaken without independent study, evaluation, and testing for suitability.

**TECNORD** 

TECNORD SENSORS

## EC-SNR-LA-1290-H Lenght and Angle Sensor

## **DESCRIPTION**

Heavy duty, high protection length and angle sensor with redundant output signals.

#### **OPERATION**

It can be used for monitoring the position of a telescopic boom. The "double sensors" system provides the highest safety features, as required for load limiter control systems.

It is normally used in conjunction with other MMS electronic units with the double microprocessor technology to implement safety functions according to ISO 13849.

#### **FEATURES**

- · Supply line is protected against reversed polarity and load dump.
- Outputs are protected against short circuits to GND and supply.
- · Cable entry on the left or on the right.
- CE certification.
- Electro Magnetic Compatibility (EMC): EN 61000-6-2 (Immunity)
   EN 61000-6-3 (Emissions)

#### **SPECIFICATIONS**

•	Operating temperature:	-25°C / +85°C
•	Degree of protection:	IP 65
•	Connector type:	Deutsch DT04-8P

#### Angle sensor

9	
Operating voltage:	8.5 ÷ 30 VDC
<ul> <li>Max current consumption:</li> </ul>	20 mA
Output signal:	0.5 ÷ 2.5 ÷ 4.5 VDC
<ul> <li>Max working angle:</li> </ul>	±90°
Redundancy:	YES (dual angle sensor)

#### Length sensor

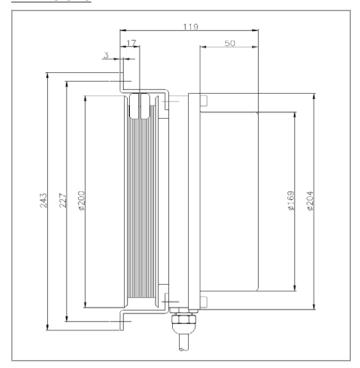
Operating voltage:	5 VDC
Output signal:	0 ÷ 5 V
Max working lenght:	12 meters
Potentiometer resistance:	5kΩ
Redundancy:	YES (dual angle sensor)

### **APPLICATIONS**

- · 12 VDC and 24 VDC systems.
- Load limiter and/or area control systems for cranes and aerial platforms.



#### **DIMENSIONS**



**WARNING:** the specifications/application data shown in our catalogs and data sheets are intended only as a general guide for the product described (herein).

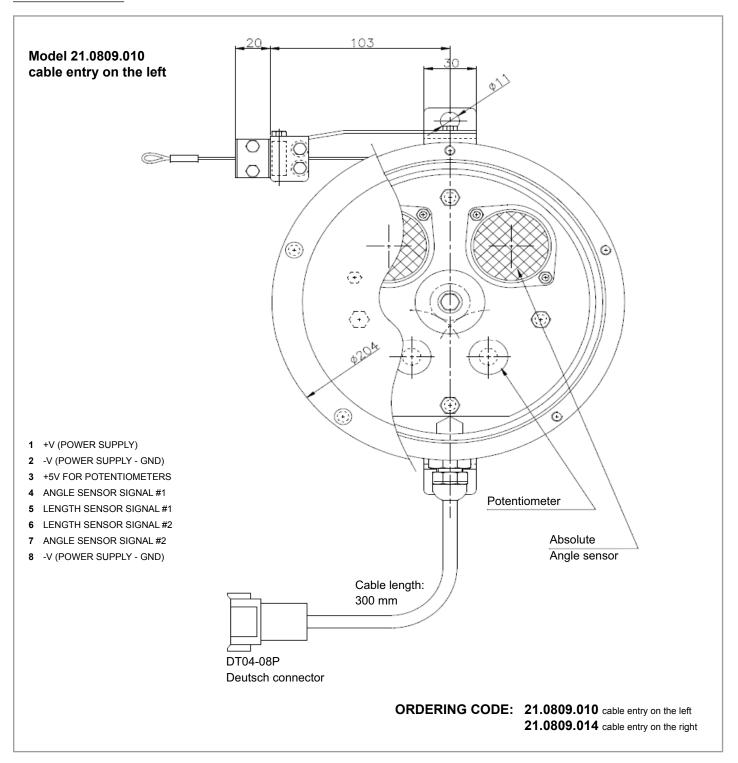
Any specific application should not be undertaken without independent study, evaluation, and testing for suitability.





## EC-SNR-LA-1290-H Lenght and Angle Sensor

## **WIRING DIAGRAM**



**WARNING:** the specifications/application data shown in our catalogs and data sheets are intended only as a general guide for the product described (herein).

Any specific application should not be undertaken without independent study, evaluation, and testing for suitability.

**TECNORD** 

**TECNORD SENSORS** 

#### EC-SNR-POS-75S-H Slip-In Spool Position Transducer

## **DESCRIPTION**

Position transducer based on Hall effect sensor to detect a stroke of ± 7.5 mm. Slip-in assembly.

## **OPERATION**

Signal output is linearly proportional to the stroke. With a measurement range of ±7.5 mm this device provides a 1 to 4 VDC output signal over its range with a nominal 2.5 VDC in the neutral position. It can be used as a safety device in conjunction with Tecnord's MMS electronic units (e.g. MMS 1521).

#### **FEATURES**

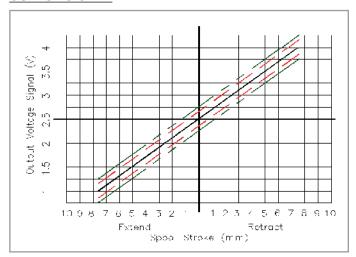
- · Power supply line is protected against reversed polarity and overvoltage.
- Output protected against short circuits to GND and supply.
- Redundant version (dual electronics) available.
- Electro Magnetic Compatibility (EMC): EN 61000-6-2 (Immunity) EN 61000-6-3 (Emissions)

#### **SPECIFICATIONS**

6 ÷ 32 VDC
<15mA
-25°C / +105°C
IP 67
35 bar
1 ÷ 2.5 ÷ 4 VDC
±0.2 VDC
±7.5 mm
±8 mm
1 +V (POWER SUPPLY)
2 -V (POWER SUPPLY-GND)
3 Output signal
4 Not used
Deutsch DT04-4P



#### **OUTPUT SIGNAL**



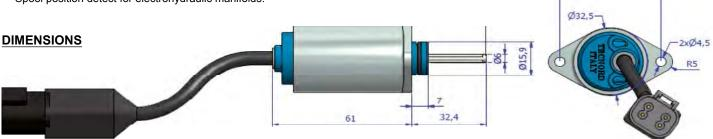
43,9

ORDERING CODE: 20.0204.007

## **APPLICATIONS**

12 VDC and 24 VDC systems.

Spool position detect for electrohydraulic manifolds.



WARNING: the specifications/application data shown in our catalogs and data sheets are intended only as a general guide for the product described (herein). Any specific application should not be undertaken without independent study, evaluation, and testing for suitability.

**TECNORD** 



## EC-SNR-POS-750-H Slip-In Spool Position Transducer

## **DESCRIPTION**

Position transducer based on Hall effect sensor to detect a movement from the neutral (zero) position. Slip-in assembly.

#### **OPERATION**

The sensor provides two directional signal outputs, each output becomes active when a movement is detected in its corresponding direction. Outputs are active low. Two low outputs means fault. It can be used as a safety device in conjunction with Tecnord's MMS electronic units (e.g. MMS 1521).

### **FEATURES**

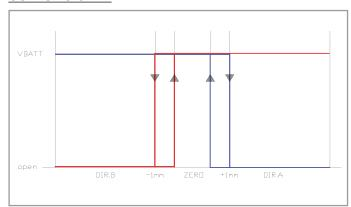
- Power supply line is protected against reversed polarity and overvoltage.
- · Output protected against short circuits to GND and supply.
- · Redundant version (dual electronics) available.
- Electro Magnetic Compatibility (EMC): EN 61000-6-2 (Immunity)
   EN 61000-6-3 (Emissions)

#### **SPECIFICATIONS**

<ul> <li>Operating voltage (VBATT):</li> </ul>	6 ÷ 32 VDC
<ul> <li>Max current consumption:</li> </ul>	<15mA
Operating temperature:	-25°C / +105°C
Degree of protection:	IP 67
Maximum operating pressure:	35 bar
Output signal (inactive):	open collector (pnp)
Output signal (active):	VBATT
Switching threshold:	1 mm
Maximum mechanical stroke:	±8 mm
Connector pins:	1 +V (POWER SUPPLY)
	2 -V (POWER SUPPLY)
	3 OUT A
	4 OUT B
Connector type:	Deutsch DT04-4P



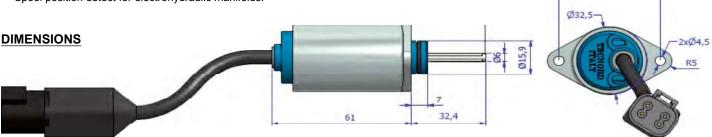
#### **OUTPUT SIGNAL**



ORDERING CODE: 20.0204.006

#### **APPLICATIONS**

12 VDC and 24 VDC systems.Spool position detect for electrohydraulic manifolds.



**WARNING:** the specifications/application data shown in our catalogs and data sheets are intended only as a general guide for the product described (herein).

Any specific application should not be undertaken without independent study, evaluation, and testing for suitability.

TECNORD

43,9

TECNORD SENSORS

## EC-SNR-PRX-0102-H Proximity Sensor

## **DESCRIPTION**

Heavy duty, high protection proximity sensor based on hall effect.

#### **OPERATION**

The sensor can be used to detect the presence of gear teeth and can be used to measure the speed of a rotating shaft.

## **FEATURES**

· Supply line is protected against reversed polarity.

#### **SPECIFICATIONS**

<ul> <li>Operating voltage:</li> </ul>	4 ÷ 26 VDC	
<ul> <li>Max current consumption:</li> </ul>	11 mA	
Max current output:	20 mA	
Operating temperature:	-40°C / +150°C	
Degree of protection:	IP68	
Mechanical connection:	M18x1.5	
Detecting distance:	0.1 - 2 mm	
Max frequency for tooth detection:	8 kHz	
Output signal:	0 VDC - max V supply	
Output type:	NPN or PNP	
3 wires cable, 0.75 mm² section, 200 mm length		

## **APPLICATIONS**

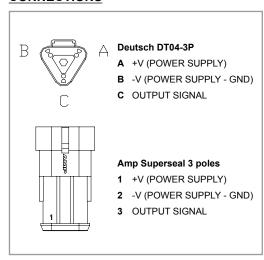
- · 12 VDC and 24 VDC systems.
- · Transmission speed measurement.
- Stop motion detector and tachometer.

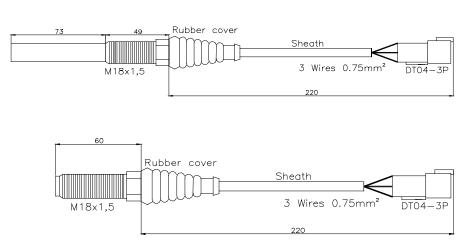


ORDERING CODE: 20.0401.006 (Type: 68 mm - NPN - Deutsch)

**20.0401.007** (Type: 130 mm - NPN - Deutsch) **20.0401.020/A** (Type: 68 mm - PNP - Amp)

CONNECTIONS DIMENSIONS





**WARNING:** the specifications/application data shown in our catalogs and data sheets are intended only as a general guide for the product described (herein).

Any specific application should not be undertaken without independent study, evaluation, and testing for suitability.





### EC-SNR-EOM-H Material Sensor

## **DESCRIPTION**

End of material sensor based on a piezoelectric device designed for use in the extremely harsh environment associated with the rear of a mobile road salt spreader.

#### **OPERATION**

When the material from the "Spinner" hits the stainless steel probe, the sensor is activated and turn the output signal ON (+V). When no material is detected hitting the probe, the sensor turns the output signal OFF (open). It can be used as an auxiliary device in conjunction with the Tecnord **Ecomatic** salt spreader control unit.

#### **FEATURES**

- · Supply line is protected against reversed polarity and overvoltage.
- · Output protected against short circuits to GND and supply.
- No requirements for "screened" wires between the sensor and the control unit in cab.
- · No extra electronics needed for the sensor to operate.
- · High quality stainless steel probe for extended operational life.
- Electro Magnetic Compatibility (EMC): EN 61000-6-2 (Immunity)
   EN 61000-6-3 (Emissions)

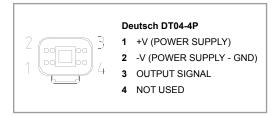
## **SPECIFICATIONS**

•	Operating voltage:	8 ÷ 32 VDC
•	Max current consumption:	20mA
•	Operating temperature:	-25°C / +85°C
•	Degree of protection:	IP 67
•	Digital output:	PNP type
•	Max output current:	250mA
•	Connector type:	Deutsch DT04-4P

#### **APPLICATIONS**

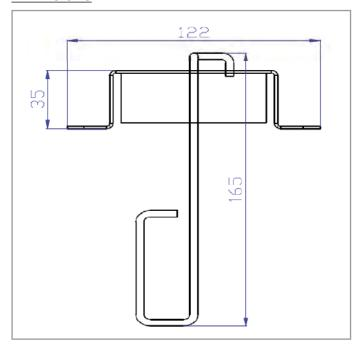
- 12 VDC and 24 VDC systems.
- End of material sensor for salt spreader systems.
- EOM sensor for agricultural spreader systems (e.g. fertilizers).

## **CONNECTIONS**





#### **DIMENSIONS**



ORDERING CODE: 20.0401.037

**WARNING:** the specifications/application data shown in our catalogs and data sheets are intended only as a general guide for the product described (herein).

Any specific application should not be undertaken without independent study, evaluation, and testing for suitability.

TECNORD

a Delta Power Company

TECNORD SENSORS

## Sensors Connections Accessories

## **3 POLES AMP SUPERSEAL**

Kit includes: male connector, female contacts, and fillers.

Available for sensor: EC-SNR-POS-55-H

**ORDERING CODE: 13.0310.127** 



### **4 POLES AMP SUPERSEAL**

Kit includes: male connector, female contacts, and fillers.

Available for sensor: EC-SNR-POS-75-H

**ORDERING CODE: 13.0310.542** 



### 3 POLES DEUTSCH DT06-3S

Kit includes: male connector, female contacts, secondary lock and fillers.

Available for sensor: EC-SNR-PRX-0102-H

**ORDERING CODE: 13.0310.394** 



## 4 POLES DEUTSCH DT06-4S

Kit includes: male connector, female contacts, secondary lock and fillers.

Available for sensor: EC-SNR-ANG-S9090-H, EC-SNR-ANG-D3030-H, EC-SNR-EOM-H

**ORDERING CODE: 13.0310.132** 



**WARNING:** the specifications/application data shown in our catalogs and data sheets are intended only as a general guide for the product described (herein).

Any specific application should not be undertaken without independent study, evaluation, and testing for suitability.





## Sensors Connections Accessories

## **8 POLES DEUTSCH DT06-8S**

Kit includes: male connector, female contacts, secondary lock and fillers.

Available for sensor: EC-SNR-LA-1290-H

ORDERING CODE: 13.0310.432



**WARNING:** the specifications/application data shown in our catalogs and data sheets are intended only as a general guide for the product described (herein).

Any specific application should not be undertaken without independent study, evaluation, and testing for suitability.